

A song by Andy and the Odd Socks

These song sheets and activities contain the British Sign Language (BSL) signs for key-words in the "All You Need (One Kind Word)" song.

The BSL signs have been chosen to convey the main meanings with the appropriate phrases from the song as a guide beneath the key signs - many of these are repeated throughout the song.

Intro

There's words and words and words.....

Let me tell you what words can do!

Bridge

Everybody, everywhere, everyone can feel it, feel it! Everybody, everywhere, everyone can use it, use it! Everybody, everywhere, everyone can do it, do it! Everybody, everywhere, everyone can say it, say it!

Chorus

All you need is one kind word (All you need is one kind word)

All you need is one kind word

Time to find it, get behind it!

For all you children, brothers and sisters, mums and dads and grandparents, please join in and learn some signs. The on-line dictionaries bslsignbank.ucl.ac.uk and spreadthesign.com are helpful references to see signs demonstrated, including those in this resource.

Scan the QR code to link to the video of the song and sing and sign along.

You can use these signs in your own conversations when using BSL and when using Sign Supported English (SSE). ENJOY!














words

"There's words and words and words"....







words



do

....."Let me tell you what words can do"....



everybody



everywhere



everyone



feel


...."Everybody, everywhere, everyone can feel it, feel it...."


















"Repeat (Everybody, everywhere ,everyone can) use it!...Do it!...Say it!....."









....."All you need is one kind word (All you need is one kind word)....."







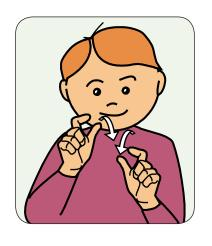
...."Time to find it, get behind it..."



© Let's Sign BSL graphics www.LetsSign.co.uk



Match the sign to the word



do



everybody




words




tell

Match the sign to the word




word



kind



one




need


Match the sign to the word




find



back up



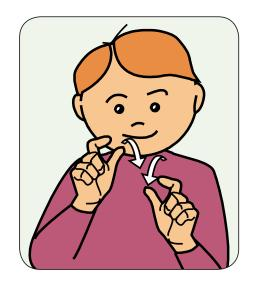
feel



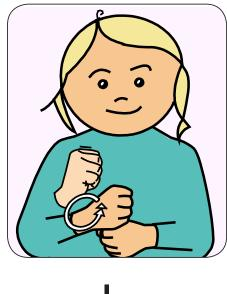
use



Fill in the missing letters



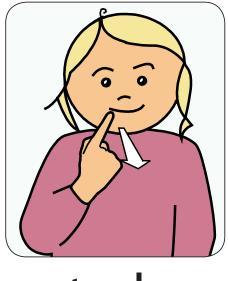
w _ r _ s



d _




e _ e _ y b _ d _




t _ l _



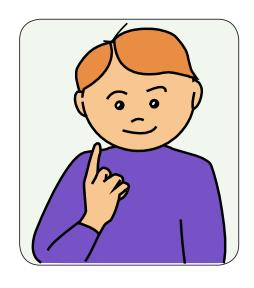
Fill in the missing letters




n e



k _ n _




_ n e




 w _ r _




Fill in the missing letters




f_e_





_ s e



b_c_ u_




Link the sign to the word



Answers: I need 2 one 3 kind 4 word 5 back up 6 find 7 tell 8 everybody

© Let's Sign BSL graphics - www.LetsSign.co.uk



Word and Fingerspelling Cards

do My May My use Me Se My say ME MAN one Man Man Man tell MANA need

Word and Fingerspelling Cards

MAN AND MAN feel kind Me Me M word 爱你爆灰 12 Me Man time find Me Me Me

everybody

Fingerspelling Game

How many words can you make from the letters in "All you Need (One Kind Word)"?

Here are some examples to try - fill in the letters for the fingerspelled word and see how many more you can find.

JANA A	
AMONO IS	

The Let's Sign BSL Series Topics for School and Family Learning



PRINTED BOOKS AND KINDLES

available from LetsSign.co.uk site via QR code above or Amazon - code on the right - on Kindle from £1.99



Let's Sign produces a comprehensive range of books, dictionaries, flashcards, posters and free downloads of British Sign Language (BSL) vocabulary to promote essential early learning for young children, their families and carers. Our Let's Sign BSL graphics are also available on licence to create your own tailor-made resources - see www.widgit.com/bsl

BSL is a visual gestural language in its own right with its own grammar and syntax. Its vocabulary of signs is also used alongside speech as Sign Supported English (SSE) to support communication, language development and literacy in deaf education and also in the field of Special Educational Needs (SEN) and Baby Signing.



Check out Let's Sign BSL news and resources on our FaceBook page - click or scan the QR code on the left